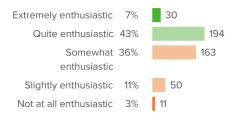
Methacton School District

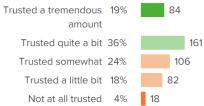
Staff Baseline Survey -Strategic Plan

SCHOOL CLIMATE

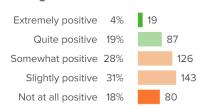
Q.1: On most days, how enthusiastic are the students about being at school?



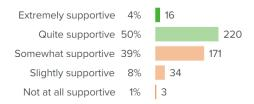
Q.2: To what extent are staff trusted to work in the way they think is best?



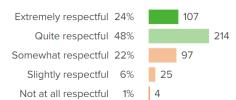
Q.3: How positive are the attitudes of your colleagues?



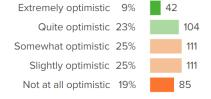
Q.4: How supportive are students in their interactions with each other?



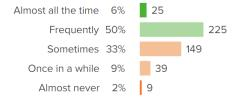
Q.5: How respectful are the relationships between staff and students?



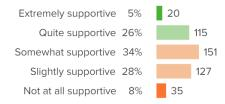
Q.6: How optimistic are you that your school will improve in the future?



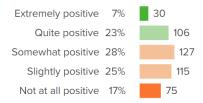
Q.7: How often do you see students helping each other without being prompted?



Q.8: When new initiatives are presented at your school, how supportive are your colleagues?

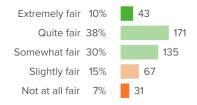


Q.9: Overall, how positive is the working environment at your school?



PROFESSIONAL DEVELOPMENT

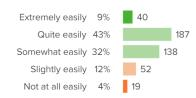
Q.1: At your school, how fair is the way staff are assessed?



Q.2: At your school, how valuable are the available professional development opportunities?



Q.3: When a sensitive issue of diversity arises in class, how easily can you think of strategies to address the situation?

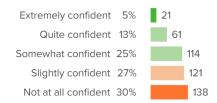


LEADERSHIP

Q.1: How confident are you that your school leaders have the best interests of the school in mind?



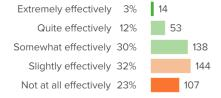
Q.2: How confident are you that your district leaders have the best interests of the school in mind?



Q.3: How effectively do school leaders communicate important information to you?

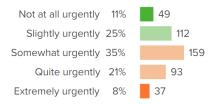


Q.4: How effectively do district leaders communicate important information to you?



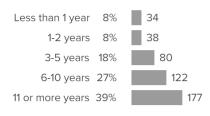
TECHNOLOGY

Q.1: How urgently does your school's technology need to be updated?



DEMOGRAPHIC

Q.1: For how many years do you want to stay in your current profession?



Q.2: Please indicate your employee classification.

